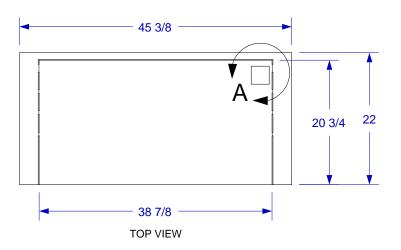
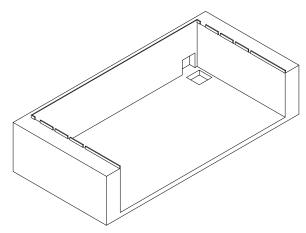


## 38 1/2" GRIIL **INSULATION JACKET SPEC SHEET**

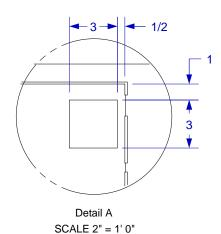




ISOMETRIC VIEW

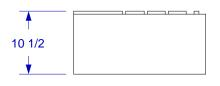


FRONT VIEW

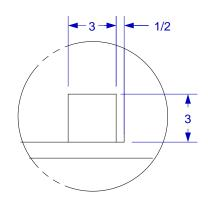


**NOTES:** 

- 1. CUTOUT DIMENSIONS: 45 3/4"W X 22 1/8"D X 9"H
- 2. 9" CUTOUT DIMENSION HEIGHT IS FROM THE TOP OF THE TILE TO THE BOTTOM OF THE CUTOUT. BUILDING MATERIAIS MAY VARY IN THICKNESS; ADJUST CUTOUT DIMENSION ACCORDINGLY.
- 3. SCAIE: 3/4" = 1'-0" 4. REVISION: 10/2014



RIGHT SIDE VIEW



Detail B SCALE 2" = 1' 0"